KS4 Success Evening

Helping students to reach their goals!

Mr. Palmer
Assistant Principal
Student Achievement and Outcomes



Help! What do I do?

- When are the exams?
- What are the exams?
- I have not done any revision yet!
- When are the PPEs?
- What do I revise from?
- How do I revise?





Revision guidance

WHERE

Away from distractions, ideally not in their bedroom.

FOCUS

Pupils should not have access to mobiles and social media whilst revising.

DISTRACTIONS

TV, radio and other distractions should be turned off, however, some pupils say they revise better with music.

Revision guidance

• TIME

Two hours per night of school work. Split the time up into 30 minute slots with different subjects, tasks, methods of revision in each slot.

PLAN

Pupils need a plan to show when the exams are and target revision accordingly.



Revision guidance

REWARDS

Give pupils simple, cheap rewards for working on school work; e.g. chocolate, a favourite meal, seeing friends, watching a favourite movie, outdoor activity.

ENCOURAGEMENT

There is a fine line between nagging and encouragement. My advice would be to be robustly supportive!

Revision Materials

- Exam board websites are the places to go for information about the types of exams, specifications, past papers, mark schemes, and examiner's reports.
 - AQA www.aqa.org.uk
 - Edexcel www.edexcel.com
 - OCR www.ocr.org.uk
 - Welsh Board www.wjec.co.uk
 - GCSEpod
 - Youtube revision channels



Premier partner Association of School and College Leaders





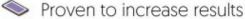
SUPPORT YOUR CHILD ON THE PATH TO SUCCESS

Your child's school has invested in the award winning resource, GCSEPod, to help your child reach their goals! Join the thousands of parents encouraging their children to use GCSEPod to support learning, homework and revision.

Wow! Emma actually asked if GCSEPod













Builds confidence

Use on the go, anytime, anywhere





www.gcsepod.com/parents

https://www.gcsepod.com/parents-benefits/



Online resources

SHOW MY HOMEWORK





- Assignments
- Quizzes
- Literacy tests (auto graded)
- Numeracy (auto graded)
- Differentiated tasks





Revision Cards / Audio recordings

- Revision cards are among the most popular revision resources. The idea is that you summarise some information on a single blank card. You can create them online at...
- www.getrevising.co.uk

BBC Bitesize

- English
- French
- Geography
- History
- Science
- Spanish





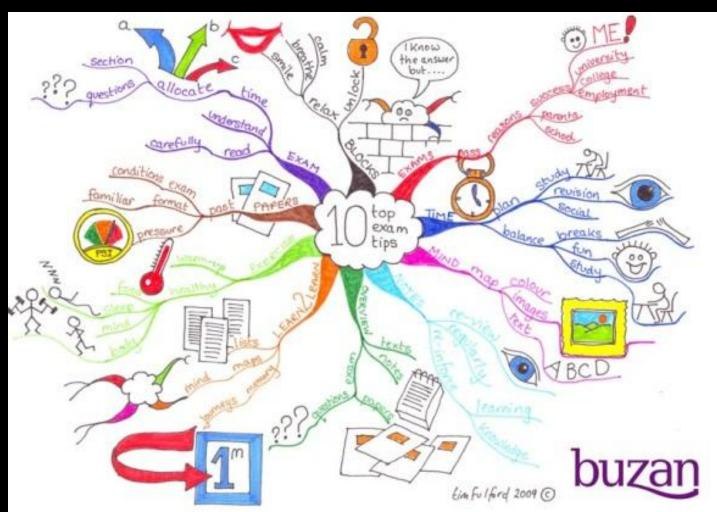
Active Revision

- Using your text and work books well
- Don't only read a revision guide – revisit over and over again!

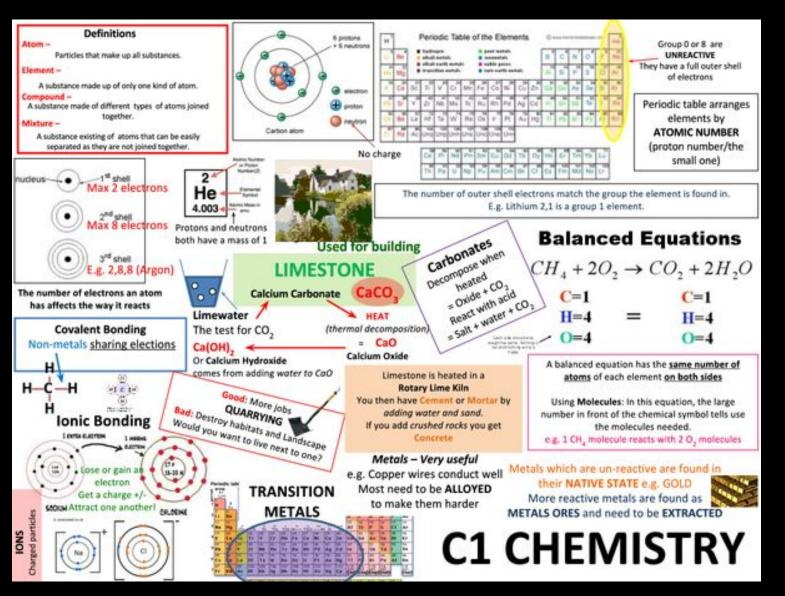
 Use of websites, Year 11 parents evening 8th November – full guidance for subject revision will be given.



Mind Maps



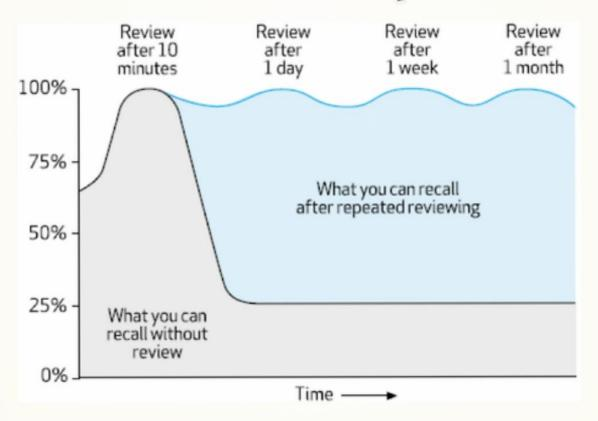






Keep coming back to topics

theory





Prezi



Diagnosis, Relaxation, Test

- Diagnose which areas you have a weakness in. You can find this out from classwork, assignments, past papers or any revision questions that you have answered.
- Give yourself some relaxation time between revision sessions.
- Test yourself on how much you know. If you don't do well in the test then revise the topic again.
- Remember, just reading a revision guide on its own is not effective revision. You need to do all 3 parts to make progress in your weak areas.

Revision Timetable

- Start by putting your exams on the timetable.
- Then divide out your subjects. Any examinations the following day will need revision the night before.
- Divide subjects out evenly, however, there may be some subjects which need more revision.
- Specify what topics you are going to revise for each session.
- Build in breaks, you will need one every 40 minutes.



KEEP CALM AND TAKE A BREAK



Pre Public Examinations (PPEs)

- What are PPEs?
- Targeted tutor time revision. (GCSEpod)
- Prepare for the PPEs as though they are the real thing.
- Performance in the PPEs is comparable to performance in the actual exams.
- Results day to emulate the real thing.
 - Monday 21st January





Alternative Route

- Think that everything will be ok.
- Mess around in lessons.
- Put things off.
- Rely on ability.

This could work, but not in my experience!



Revisit Your Checklist

- Revision timetable
- Revision materials
- Exam timetable
- Exam equipment
- Time for revision
- Space for revision

Stay on target



We will keep you updated

- Students will have their timetables by the end of March,
 PPE exam timetables in November
- All exam times will be on the College website
- A Year 11 Revision Guide will be sent home for Pupils & Parents
- If you have any concerns about your son/daughter's exams then let us know. We can help
- First exam 13th May 2019 Pre Public Examinations (PPEs) begin in December
 - for two weeks (W/C 10th and 17th December)
- GCSE results day Thursday 22rd August

The key message is:

Do the revision

Put in the hard work

AND

Reap the rewards



Thank you for listening

